
YoungstarsWiki.org

Create dart



Here are instructions to create a dart with a needle, 4 matches, a little thread and a piece of paper.

Material

- 1 needle
- 4 matches
- 1 piece of paper
- a little thread

Instructions

Cut the head off the 4 matches.

||

Tie them together so that the needle is in the middle of the 4 matches.

 $\left| \right|$


Fold the paper afterwards. It must be folded twice in the middle and once diagonally.


 $\left| \right|$

Push the paper in at the back end of the matches. And you're done!

Images

YoungstarsWiki.org





Source credits

- Cover photo: Susanne Badertscher
- Images: Susanne Badertscher